





**FAMILY-OWNED** 

BORN in the MIDWEST, and MADE in the USA.

We are a third-generation, family-owned business with mortarless concrete manufacturing experience that dates back to 1914. We consistently manufacture an extensive line of hardscapes with high-quality, locally sourced materials. Each product must pass rigid quality control standards – meeting or exceeding ASTM standards for strength, durability and freeze/thaw.

All of the pavers, landscape tiles, retaining walls, accessories and outdoor living products you see in this collection aren't just great looking, they're built to last – and we guarantee them!

We manufacture and service the Upper Midwest. Our network of authorized dealers and experienced territory sales representatives are ready to assist you with all things for the backyard.



Corporate Office: 7200 Broadway Ave. N., Rochester, MN 55906

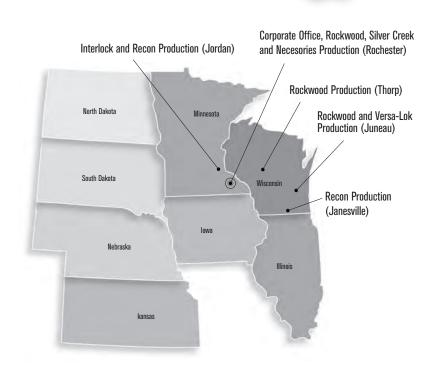
Phone (507) 288-8850 • Fax (507) 424-4697 www.rochestercp.com











ME GU

## We've been INNOVATORS in CONCRETE for the BACKYARD for nearly FORTY YEARS. It's where we WORK and PLAY.



We make and offer some of the most respected hardscape brands available in North America.



Silver Creek's Slate, Travertine and Barn Plank Landscape Tiles, Steps and Garden Walls come in a broad selection of shapes and colors. They have caught the attention of designers, landscapers and homeowners alike – not just for their amazing looks but also for the convenience, durability, consistency and affordability of a manufactured product.

- Strong, 10,000 PSI wet cast concrete
- · Cast in multiple/unique molds
- · Incredible surface and edge detail
- Blended colors look like natural stone and reclaimed wood





We manufacture or distribute the industry's leading retaining wall brands. Although many have similar looks and appeal, most are very different in their design and performance characteristics. A hardscape professional can help you choose what is best suited for a garden wall, seatwall, egress window or if a structure or parking lot is above the wall.

- Strong 4,500 PSI dry cast concrete
- · Vertical, adjustable or fixed setbacks
- Matching/contrasting cap colors and styles
- Can be engineered to reach incredible heights and performance needs














Interlock pavers perform as good as they look in both residential and commercial applications. They are manufactured under strict QC standards to ensure they perform as intended and last for decades.

With dozens of shapes, surface detail and colors to choose from, designers and property owners have endless possibilities to create the patio, pathway, pool deck or driveway that fits every project's style and performance needs.

- Strong, 9,500 PSI dry cast concrete
- · Withstands freeze/thaw conditions
- Can be repaired/replaced and reclaimed
- Endless design-ability and unrivaled esthetics
- Outperforms other paver materials
- KolorLast pavers resist the harmful effect of Mother Nature, use & abuse, color fading and staining







Necessories is a collection of affordable, ready-to-assemble outdoor fireplaces, island bars & grills, kitchens, tables, waterfalls, fire rings, seatwalls and pillars kits. They are easy to design with, easy to buy and easier to build. And, kits can be customized.

Other than some common tools, kits come with everything needed to build on a properly prepared base.

- · All blocks, mantels and caps included
- Summerset stainless grills and components
- Fire brick, pumps, inserts and accessories
- Cut block sized to fit and steel reinforcements
- Construction gloves and adhesives
- Step-by-step instructions










# WELCOME to the pool...









Whether you prefer a modern or traditional look for your **pool decking**, these large slabs and pavers are designed to make a lasting impression and reflect the personalty of your home and outdoor spaces.













## WELCOME home...






















Patio and Driveway applications require pavers that can stand up to extreme use and abuse. With endless designability, these smooth, embossed and tumbled pavers can flex your creative muscle, make an incredible first impression and add value to your home.








































## WELCOME to the lake...
















Unlike poured/stamped concrete, **segmental concrete** is designed to withstand the stresses of freeze-thaw that would otherwise damage/destroy other forms of paving and retaining walls.


















## WELCOME to open space...























Segmental **retaining walls** can reclaim serious slopes to create foundations for structures, patios and parking. Freestanding wall blocks create seatwalls, privacy walls, outdoor living structures, kitchens and more.











# Use this **SIMPLE GUIDE** to help you and your LANDSCAPE PROFESSIONAL create an ATTRACTIVE and COMFORTABLE landscape you'll enjoy **EVERY DAY.**

The endless combinations of products available can make choosing your landscape and hardscaping materials very challenging. To simplify the task, follow these four design considerations when choosing materials for your backyard design.

#### 1. Style

Style includes the shape, size and surface detail of a paver, slab, tile or wall. Choose a style that best suits the application, complements your surrounding architecture and expresses your personal flair.

#### 2. Color

Whether you prefer a solid color, a blend or a combination of styles, shapes and colors, find one that complements or contrasts your roofing, siding or stonework. Also consider what furniture and decor, plantings and sealers will do to create the colors you'll always appreciate.

#### 3. Pattern

Start by finding examples of landscapes and patterns you like, and share them with your landscape professional. An experienced pro can help you with your design process, budget, product selection, construction and maintenence.

#### 4. Detail

Nothing completes a hardscape area like adding beautiful accents of inlays, caps/tops and borders. Use combinations of contrasting styles, color or patterns to create lasting flair for your outdoor living space.

Before planning your landscape project, check with your local zoning commission for building restrictions and required construction permits. Always call 811 before you dig.



FOLLOW these **SIMPLE** 

**PLANNING STEPS:** 

#### 1) DO YOUR HOMEWORK

Visit our website, Facebook or Instagram pages to see backyard patio plans, photos, ideas and MORE! The more ideas you have of hardscape materials, plants, accents and furniture, the better.

#### 2) MAKE a WISH LIST

Make a list of things you like and dislike. If mowing the lawn or weeding a flower garden isn't for you, make note of it. Do you prefer rocks vs. mulch? Do you love flowers, but dread replanting every year? Highlight your interests below and share them with your landscape pro.

	Like	Dislike	Maybe
Modern			
Natural			
Relaxation / Quiet			
Maintenance-free			
Entertaining / Active			
Matches Homes Architecture			
Open and Spacious			
Privacy and Shade			
Eco-friendly / Energy Saving			
Outdoor Kitchen			
Outdoor Living Room			
Accent Lighting			
Fire Pit			
Fireplace			
Flower Garden			
Water Feature / Pond			
Paver Patio			
Walkways			
Sound System			

#### 3) MAKE a BUDGET

When budgeting, plan to invest about 7% to 10% of your home's value. A more elaborate backyard sanctuary may require 15% to 20%. Much of what you will spend depends on how long you plan to stay in your home. If you plan to stay for more than 10 years, 15% to 20% will give you the enjoyment you desire for years to come.

Home Value	\$	х	%
	= \$		
		(Your landscaping budget)	



#### 4) SKETCH your DESIGN

Take out a pencil and paper and start at the beginning. Sketching will help you discover your likes and dislikes and make your landscaping process much easier.

#### 5) HIRE a PROFESSIONAL

If you're not quite the weekend warrior to tackle your own landscape construction, start talking to the professionals. Landscape pros are invaluable assets for their design expertise, product knowledge and construction methods.

When it's time to choose products, ask your landscaping professional for input. There are countless pavers, slabs and landscape tiles to choose from, the same goes for retaining wall blocks. Knowing what products are best suited for a particular landscape application is crucial. For example, pavers designed for heavy vehicle traffic are not good choices for small patios or walkways. And with retaining walls, a heavy-duty wall system probably isn't the right product for use as a small garden wall.

There's no better way to select material than to see and touch the real thing. Visit a Rochester Concrete Products distributor/dealer to touch and see actual samples in the colors you like. If you can't visit a dealer showroom where outdoor living products are displayed, ask your landscape contractor to gather samples for your consideration. Always refer to actual product samples when making color selection.

#### The REAL BENEFITS of LANDSCAPING

Curb appeal – it's the best way to make a good first impression. Most homeowners agree, spending over \$45 billion on professional lawn and landscape services annually. Gardening has become America's #1 pastime, with over 80% of all households participating.

#### WHAT does this MEAN to YOU?

A well-designed landscape does more than bring increased value to your home, it brings energy savings as well. More importantly, quality landscaping brings you years of enjoyment. So follow the number one trend in the country and bring the indoors out by adding a raised patio, fire pit or an outdoor kitchen. Regardless of what you do, the enjoyment of the outdoors will reduce your stress and add real value to your home.



### **PAVER** selector

Not all pavers and slabs perform the same way and knowing the differences is critical when deciding which to use.

Pavers need to compliment a property's architecture and style, maintain their beauty, perform as intended and last indefinitely.



Paver/Slab	Borders/Accents	Embossed/Textured	KolorLast Protected	One Pallet	Permeable	Separate Pallets	Smooth	Tumbled/Aged	Vehicular	Wet Cast	
6 x 12 Accents	•	•	•	•			•		•		
American Brick	•	•	•	•							
Barn Plank		•				•				•	
Barrington			•	•			•				
Broadmour			ONYX	•		•	•				
Cobble Stone	•		ONYX	•	•		•		•		
Colonial	•	•	ONYX			•			•		
Holland	•		ONYX	•			•		•		
Holland-Eco				•	•		•		•		
Lamont	•					•	•	•	•		
Mezzano		•	•	•					•		
Minnetonka		•	•	•							
Pacific-Eco				•	•		•		•		
Reno				•			•		•		
Serano			•	•			•		•		
Slate		•				•				•	
Tahoe		•		•					•		
Travertine						•	•			•	
Turfstone-Eco				•	•		•		•		



FIND US ON INSTAGRAM

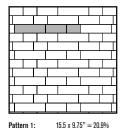


## PATTERN guide

MIXING PAVER STYLES. SHAPES and COLORS can CREATE ENDLESS DESIGN OPPORTUNITIES. Add CONTRASTING BORDERS and INSETS to MATCH your HOME'S ARCHITECTURE and PERSONALITY.

#### BARN PLANK (not suitable for vehicular)

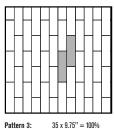


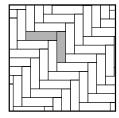




 $23.37 \times 9.75" = 31.6\%$ 

35 x 9.75" = 47.4%

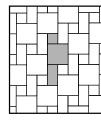


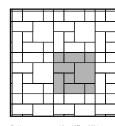


35 x 9.75" = 100%



23.37 x 9.75" = 31.6% 35 x 9.75" = 47.4% **SLATE** (not suitable for vehicular)





Pattern 1:

12 x 12" = 14% 24 x 12" = 29% 24 x 24" = 57%

Pattern 2: 12 x 12" = 14% 24 x 12" = 29% 24 x 24" = 57%

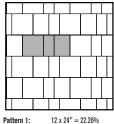
Pattern 3: 12 x 12" = 7.69% 24 x 12" = 15.39% 24 x 24" = 30.77% 24 x 36" = 46.15%


Pattern 4: 12 x 12" = 11.1% 24 x 12" = 11.1% 24 x 24" = 44.4% 24 x 36" = 33.3%

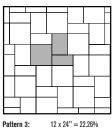
Pattern 5: 12 x 12" = 25% 24 x 12" = 50% 24 x 24" = 25%


#### ANTIQUE TRAVERTINE (not suitable for vehicular)

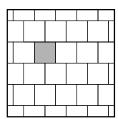












18 x 24" = 33.33% 24 x 24" = 44 4%

Pattern 2:

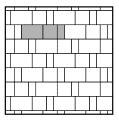
18 x 24" = 33.33% 24 x 24" = 44 4%

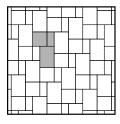
Pattern 4: 18 x 24" = 27.3% 24 x 24"= 36 5%


24 x 24" Running Bond Pattern 5


#### MINNETONKA, BARRINGTON and 6 X 12 ACCENT (accent pavers are suitable for vehicular)

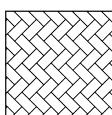












Pattern 1:

16 x 16" = 33 33% 16 x 24" = 50.7%

Pattern 2: 16 x 16" = 33 33% 16 x 24" = 50.7%

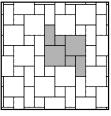
16 x 16" = 33 33% 16 x 24" = 50.7%

Pattern 4: 16 x 16" = 33 33% 16 x 24" = 50.7%


Herringbone: (suitable for vehicular)


#### MEZZANO, SERANO and 6 X 12 ACCENT (suitable for vehicular)





11.5 x 11.5"= 57%





Pattern 1:

57 x 115" = 29% 11.5 x 11.5"= 57%

Pattern 2:


57 x 115" = 29%

Pattern 2 with 6 x 12" sailor border

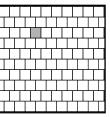
Pattern 2 with 6 x 12" double sailor border

6 x 12" Accent (running bond)

#### **BROADMOUR** (12 x 24 and 24 x 24 not suitable for vehicular)




Pattern 1: 6 x 12" = 14.3% 12 x 12" = 28.57% 24 x 12" = 57.14%

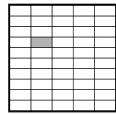


Pattern 2 (square only)


Pattern 2



Pattern 3 (rectangle only)




Pattern 4 (rectangle only)



Pattern 5: 12 x 12" = 20% 24 x 24" = 80%



TAHOE & RENO (suitable for vehicular) Patterns use one entire pallet layer.



Pattern 3





PACIFIC-ECO (suitable for vehicular)




COBBLE STONE (suitable for vehicular)

Pattern 1






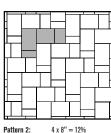




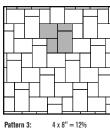
LAMONT (suitable for vehicular)













Pattern 3: 4 x 8" = 12% 6 x 8" = 19% 10 x 8" = 31% 12 x 8" = 38%



Pattern 4: 6 x 8" = 45% 10 x 8" = 55%




10 x 8" = 71%

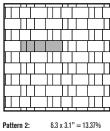





COLONIAL (suitable for vehicular)




attern 1:	6.3 x 6.3" = 25%
	6.3 x 9.4" = 75%



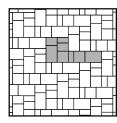
6.3 x 3.1" = 13.37% Pattern 3: 6.3 x 4.6" = 19.75% 6.3 x 6.3" = 26.75% 6.3 x 9.4" = 40.13%



6.3 x 3.1" = 14.81% 6.3 x 6.3" = 29.63% 6.3 x 9.4" = 55.56%



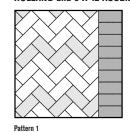
Pattern 4: 6.3 x 3.1" = 14.55% 6.3 x 6.3" = 36.36% 6.3 x 9.4" = 49.09%

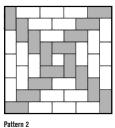



Pattern 5: 6.3 x 3.1" = 13.37% 6.3 x 4.6" = 19.75% 6.3 x 6.3" = 26.75% 6.3 x 9.4" = 40.13%




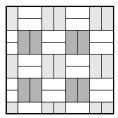
HOLLAND and 6 X 12 ACCENT (suitable for vehicular)













Pattern 4 Pattern 5



Prolonged exposure
to freeze/thaw, salt, harsh
chemicals and acid rain
can destroy the surface of
non-protected pavers.

# If it's NOT KOLORLAST, it's JUST CONCRETE.

KolorLast is only available on Interlock pavers.





Years later, KolorLast pavers remain extremely fade resistant.

KolorLast

Without

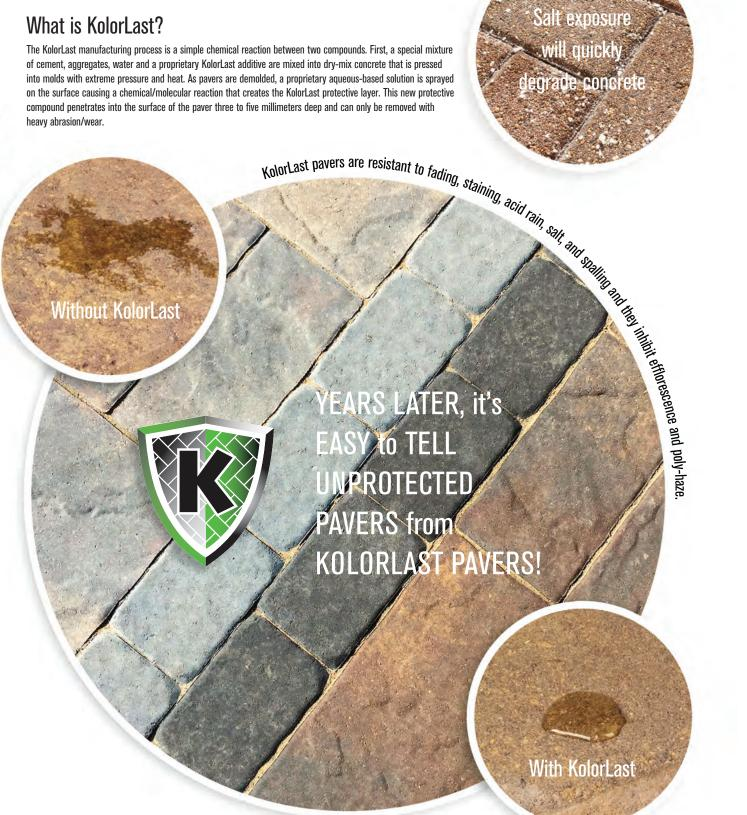
### KolorLast is SERIOUS protection

KolorLast treated pavers are highly resistant to fading and to the harmful effects of salt, chemical and acid rain exposure. KolorLast pavers make it much easier to remove liquid/food spills and rust marks – minimizing or preventing stains altogether.

#### What is KolorLast?

The KolorLast manufacturing process is a simple chemical reaction between two compounds. First, a special mixture of cement, aggregates, water and a proprietary KolorLast additive are mixed into dry-mix concrete that is pressed into molds with extreme pressure and heat. As pavers are demolded, a proprietary aqueous-based solution is sprayed on the surface causing a chemical/molecular reaction that creates the KolorLast protective layer. This new protective compound penetrates into the surface of the paver three to five millimeters deep and can only be removed with heavy abrasion/wear.







Barn Plank Landscape Tiles are cast in molds created from heavy, decades-worn wooden planks. Each size has multiple faces that are hand-painted in the mold. Unlike typical lumber, Barn Planks will never warp, splinter or rot.

- Deep splits, detailed grain top and sides
- For paths, patios, pools and overlays
- Matching Step and Garden Wall block

See pages 34/35 for patterns. Refer to actual product samples when making color selection.









The smooth edges, detailed grain and honed surface of our Antique Travertine Landscape Tiles is so authentic, only you'd know they are man-made. A truly timeless look for paths, patios and pool decks.

- Separate Pallets: 12" W x 24" D x 2" H
- 18" W x 24" D x 2" H
- 24" W x 24" D x 2" H

- 12" W x 24" D x 2" H (bullnose)

See pages 34/35 for patterns. Refer to actual product samples when making color selection.



















**Barrington** ia a three-piece, smooth top, chamfered/irregular edge paver with a small auto-spacer. The solid color **6** x **12 Accent Paver** can be used alone to create interesting inlays, insets and borders. Use on patios, pathways and pool decks.

#### One pallet system:


- KolorLast protected
- 8" W x 16" D x 2.375" H
- 16" W x 16" D x 2.375" H
- 24" W x 16" D x 2.375" H

#### 6 x 12 Accent Paver:

- Separate pallets
- Solid colors, KolorLast protected
- Smooth or textured top
- 6" W x 12" D x 2.375" H










Just like the Barrington Paver, **Minnetonka** ia a three-piece, textured top, chamfered/irregular edge paver with a small auto-spacer. The solid color **6** x **12 Accent Paver** can be used alone or to create interesting inlays, insets and borders. Use on patios, pathways and pool decks.

#### One pallet system:

- KolorLast protected
- 8" W x 16" D x 2.375" H
- 16" W x 16" D x 2.375" H
- 24" W x 16" D x 2.375" H







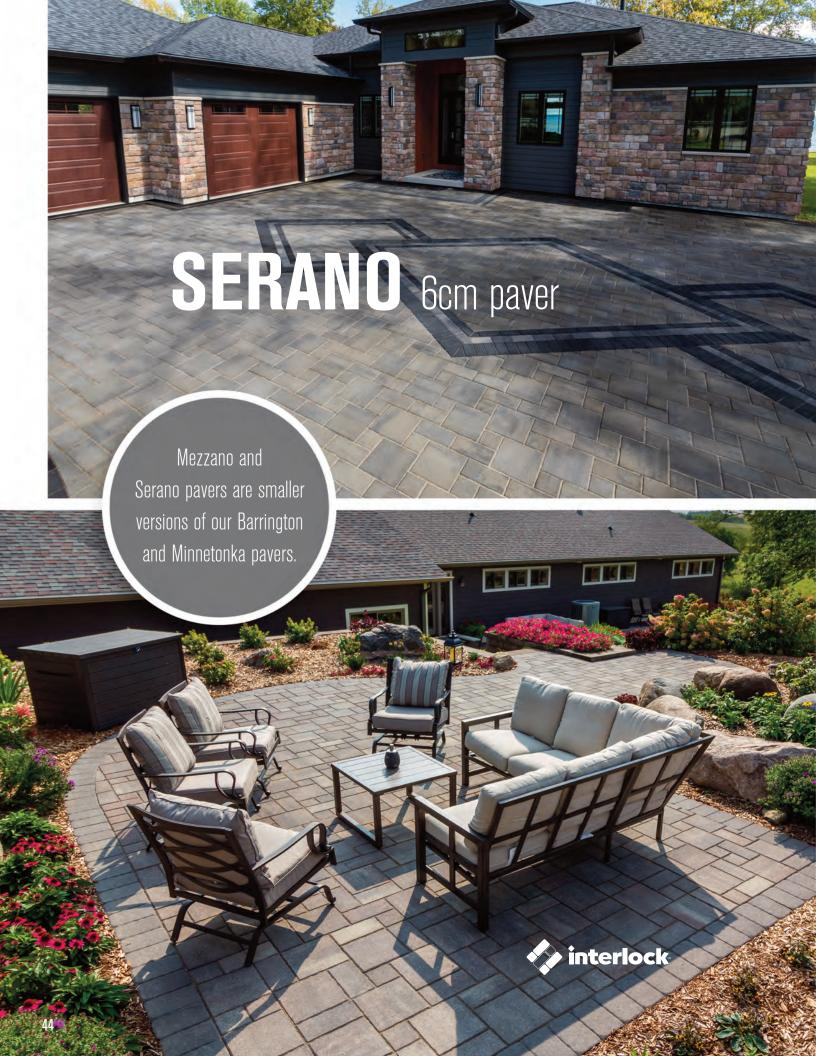


See pages 34/35 for patterns. Refer to actual product samples when making color selection.



#### 6 x 12 Accent Paver:

- Separate pallets
- Solid colors, KolorLast protected
- Smooth or textured top
- 6" W x 12" D x 2.375" H











The **Serano Paver** is a smaller version of our largeformat systems. Its smooth top, chamfered/irregular edge and auto spacer are designed for use on patios, pathways, pool decks and vehicular applications.

#### One pallet system:

- KolorLast protected
- 6" W x 6" D x 2.375" H
- 6" W x 12" D x 2.375" H
- 12" W x 12" D x 2.375" H










See pages 34/35 for patterns. Refer to actual product samples when making color selection.




**6** x **12 Accent Paver** can be used alone or to create interesting inlays, insets and borders.

- Separate pallets
- Solid colors, KolorLast protected
- Smooth or textured top
- 6" W x 12" D x 2.375" H














**Mezzano Paver** is just like the Serano but has a slate-embossed surface. Its textured top, chamfered/irregular edge and auto spacer are designed for use on patios, pathways, pool decks and vehicular applications.

#### One pallet system:

- KolorLast protected
- 6" W x 6" D x 2.375" H
- 6" W x 12" D x 2.375" H
- 12" W x 12" D x 2.375" H

**6 x 12 Accent Paver** can be used alone or to create interesting inlays, insets and borders.


- Separate pallets
- Solid colors, KolorLast protected
- Smooth or textured top
- 6" W x 12" D x 2.375" H






























**RENO** 


See pages 34/35 for patterns. Refer to actual product samples when making color selection.





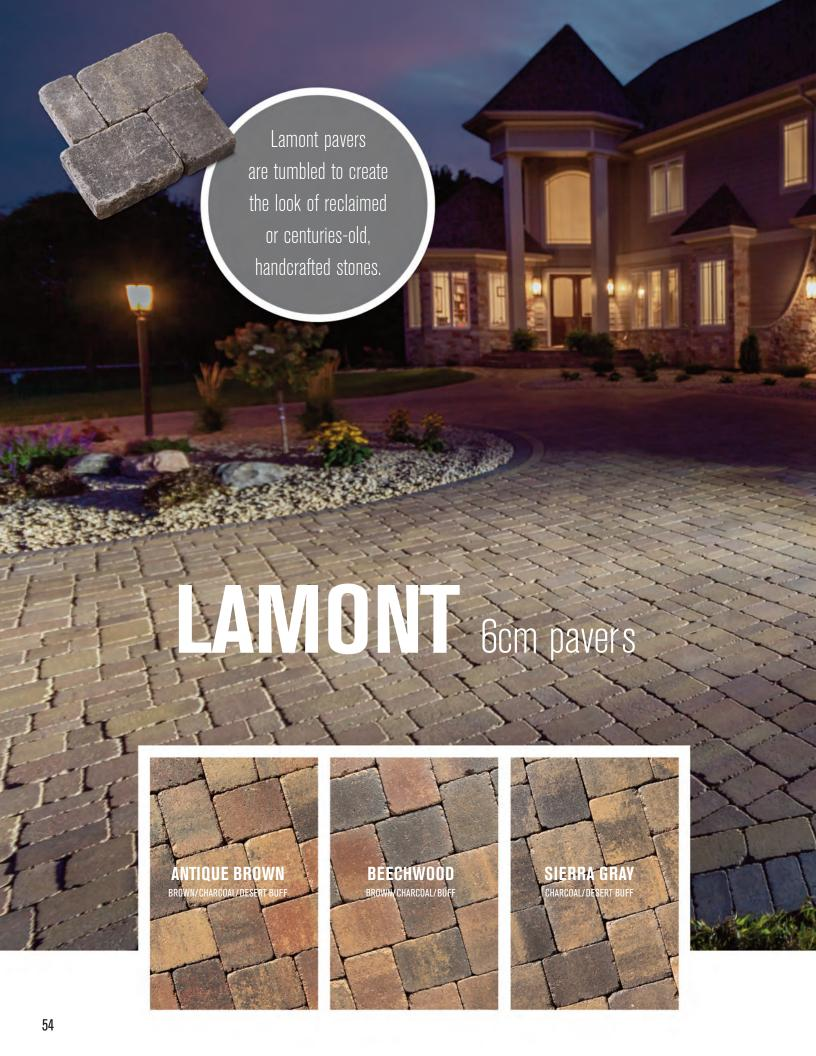








See pages 34/35 for patterns. Refer to actual product samples when making color selection.








**Colonial Pavers** have a smooth/dimpled top, irregular edge and a small auto-spacer. All sizes are available in two blended colors. 3/4 Square and Rectangle are available in solid colors for accenting. Circle Kits available.

#### Separate pallets:

- 6.3" W x 3.15" D x 2.375" H (Half Square)
- 6.3" W x 4.65" D x 2.375" H (3/4 Square)\*
- 6.3" W x 6.3" D x 2.375" H (Square)
- 6.3" W x 9.45" D x 2.375" H (Rectangle)\*

See pages 34/35 for patterns. Refer to actual product samples when making color selection.











- Smooth surface, beveled/chamfered edge, large auto-spacers
- Machine layable, compatible with Holland-Eco
- 4.87" W x 4.87" D x 3.125" H
- 9.7" W5 x 9.75" D x 3.125" H
- 4.87" W x 9.75" D x 3.125" H
- 14.62" W x 9.75" D x 3.125" H





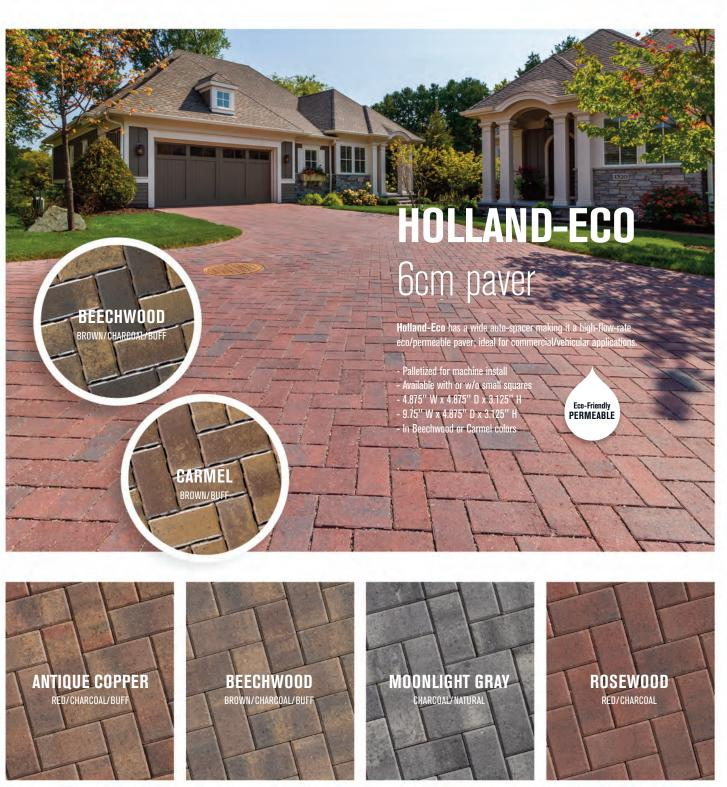
# **HOLLAND** 6cm paver

**6cm Hollands** are larger than typical holland pavers. They have a smooth top, beveled edge and small auto-spacer. Popular for patios, paths, pool decks, drives, and borders and insets.

- 8.5" W x 4.25" D x 2.375" H
- Eight color choices at right

See pages 34/35 for patterns. Refer to actual product samples when making color selection.






































### FEATURES

- Slip-resistant, waterproof, stain-proof, scratch/dent-resistant, fire-resistant
- Outdoor/indoor friendly
- Easy to clean
- Tiles are 20mm or .787" tall
- Matching trim, tread, coping, drain, riser and corner units available

SLATE LOOK (DARK GREY) 20" W X 40" D





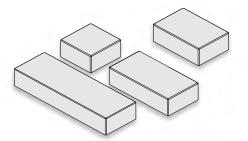












**Contemporary Wall** is a three-piece, one-pallet system for use in vertical, freestanding garden and retaining walls, planters, seatwalls and outdoor living features. Beveled top and sides.

- 8" W x 8" D x 4" H 16" W x 8" D x 4" H 24" W x 8" D x 4" H

















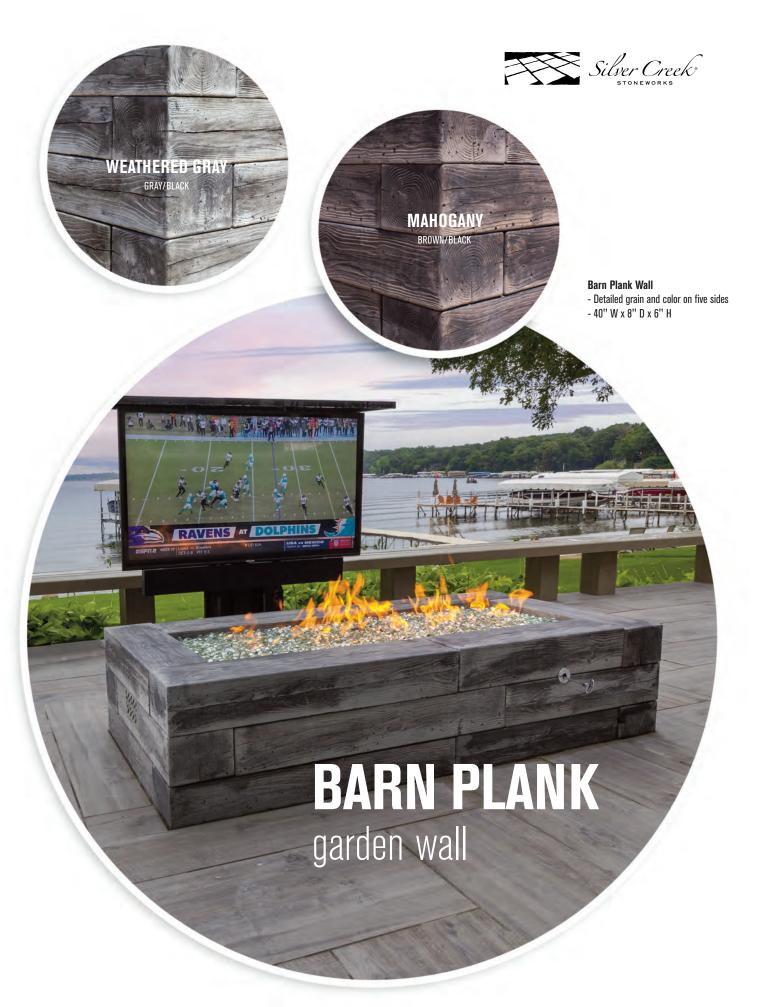
- Four-piece heavy gauge steel insert protects block
- Optional, removable swivel cooking grate



## BARN PLANK step

#### Barn Plank Step

- 48 x 18 x 5.75" H
- Solid wet cast concrete
- in Weathered Gray or Mahogany














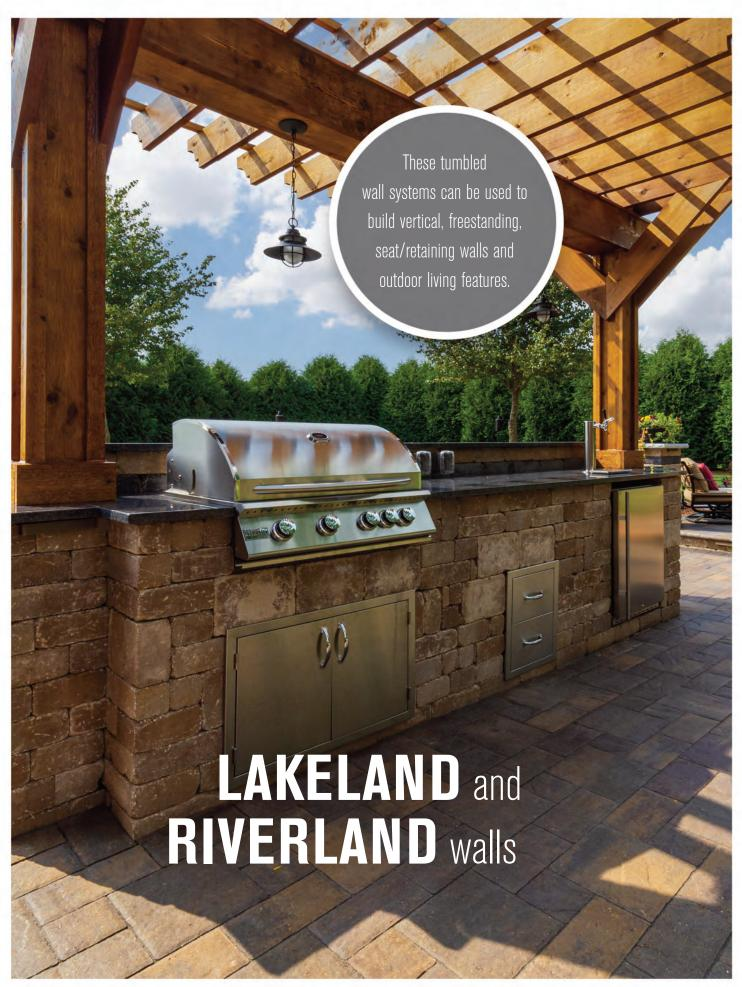
















BEECHWOOD BROWN/CHARCOAL/BUFF







#### Lakeland:

- Three-piece system on two pallets
- Builds straight walls and  $90^\circ$  corners
- 4" W x 8" D x 4" H (S)
- 8" W x 8" D x 4" H (M)
- 12" W x 8" D x 4" H (L) separate pallet



#### Classic Colonial 6 Blocks:

- 18" W x 12" D x 6" H
- Strong and versatile, efficient to build Classic system
- Multi-unit appearance, rustic face
- 18" and 6/12" faces on separate pallets
- 1.0" setback, adjustable to near vertical

#### 4" Universal Cap Block:

- 18" W x 10.5" D x 4" H
- Split-face front/back, trapezoid design
- In Bluestone, Sandstone/Brown, Santa Fe, Charcoal, Gray and Sandstone













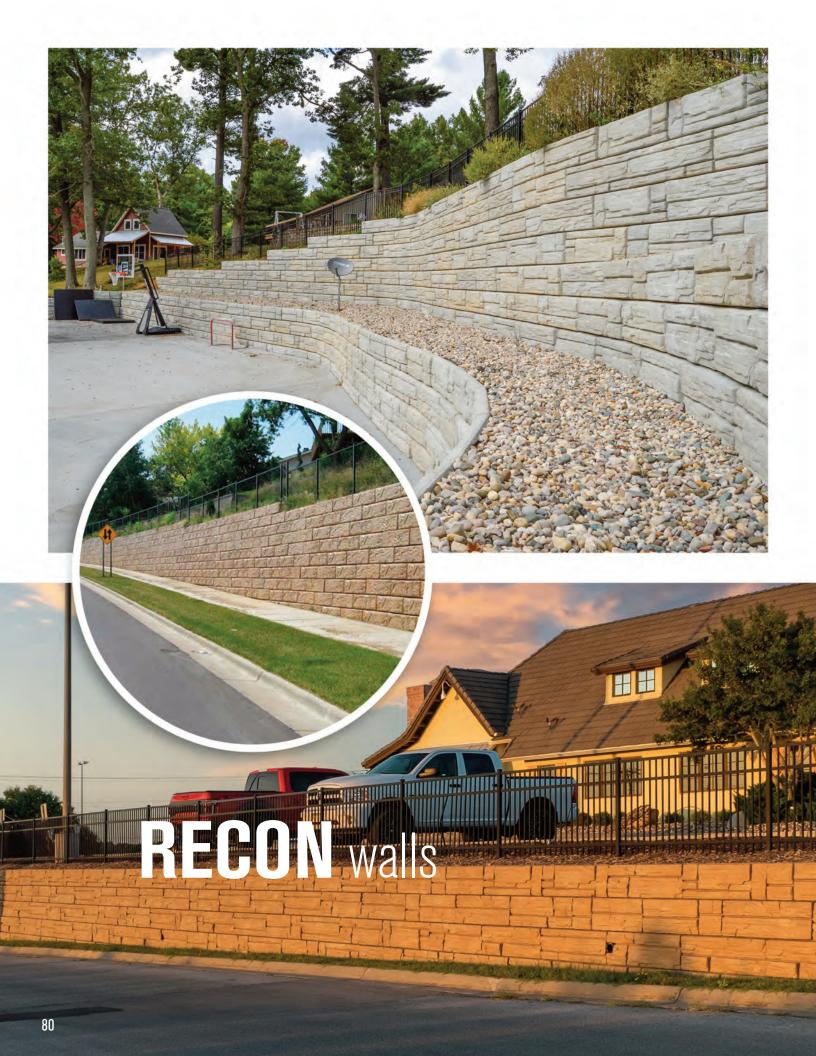












#### LE SUEUR COUNTY LIMESTONE

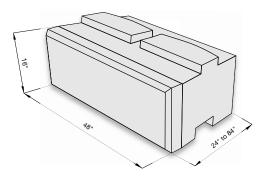


#### **WEATHERED EDGE**



Stain applied after construction.





- Strong, solid, wet cast blocks for maximum performance
- Heavy (1,457 to 4,088 lb. units)
- 48" W x 16" H, x (24" to 84" D)
- Matching corner, cap and half blocks (24" or 39" deep)
- Matching full fence or full high end/cap blocks
- Two styles available, stain applied after construction





**Belvedere Wall** is Rosetta's most versatile, wet cast, retaining wall system. With the look of weathered stone, these two-sided units can be used to create pillars, freestanding fence/seatwalls and outdoor living features.

#### Belvedere Blocks:

- Six shapes, one pallet system (6", 12" and 18") W x 9" D x (3 and 6") H
- 15" W x 9" D x (3" and 6" H) (corner/end pallet)


- (6", 12" and 18") W x 10.25" D x 2.25" H (coping pallet)

- 27" W x 27" D x 2.5" H (pillar cap) - 24" W x 24" D x 36" H (pillar kit) There's nothing quite like Rosetta's **Outcropping Wall**. Its incredible strength, unique shapes, rugged detail and colors give it unequalled curb appeal. Each block has detailed faces, sides and tops.

**COPPER CANYON** 

#### **Outcropping Blocks:**

- 14 unique shapes, on multiple pallets
- (6", 12", 18" and 24") H x 24" to 72" W
- 30" x 48" x 12" H (corner block)
- 15° setback



**PACIFIC GRAY** 



Cottage Stone is small and light weight (25 lbs.). Its beveled face creates pleasing garden and low retaining walls, tree rings and planters.

- Curved bottom aids fast install
- Cap with mini-cap
- Rear lip, 0.5" setback
- 12" W x 8.5" D x 4" H







#### Mini-Cap:

- Two-sided, split-faced with beveled edge
- In Charcoal, Gray, Sandstone and Sandstone/Brown colors
- 8" W x 9" D x 3" H








CHARCOAL
























**Caps and Tops** have the look of handcrafted limestone with hewn tops and chiseled sides. Use for pillars, seat/retaining walls, fire rings and custom outdoor features

#### a) Fire Ring Cap:

- Chiseled outside edge
- 8 pieces/set
- 10" D x 2.25" H

#### b) Straight Wall Caps:

- Chiseled two or three sides
- 24" W x 12" D x 2.25" H

#### c) Radius Wall Caps:

- Chiseled two sides
- 18.75" W x 12" D x 2.25" H

#### d) Pillar Caps:

- Chiseled four sides
- 25" W x 25" D x 2.25" H
- 30" W x 30" D x 2.25" H


#### e) Bar Tops:

- Choose from chiseled front and back, or chiseled three sides
- 36" W x 48" D x 2.25" H
- Indiana Limestone only

#### f) Octagon Top:

- Chiseled edge
- 36" W x 6" D x 2.25" H
- Indiana Limestone only

Refer to actual product samples when making color selection.











# **CONTEMPORARY**

outdoor living kits







## **SUMMERSET**

## **ISLAND GRILL** kit

- 32 D x 80 W x 40.75" H (base)
- Summerset Sizzler Pro 32" stainless grill with cover



Contemporary kits come in Beechwood or Cascade with Onyx color accents.

## Contemporary kits come with everything needed to build...

Other than some common tools, kits come with everything needed to build on a properly prepared base. All stainless components, precut block, steel reinforcements, construction gloves, adhesive and step-by-step instructions.

- Easy-to-read, step-by-step instructions
- Rockwood's Contemporary Wall block
- Concrete precut and reinforcements sized to fit
- VOC-compliant adhesive and construction gloves

**BEECHWOOD** 







FIRE PIT kit

- Wood-burning, 48 W x 48 D x 16" H
- Four courses (Beechwood or Cascade) + Onyx band
- Heavy-gauge, four-piece steel insert
- Optional, removable swivel cooking grate
- Optional Contemporary Wall Cap (in Cascade or Onyx)







## **GAS FIRE PIT** kit

- 48 W x 48 D x 18.5" H (base)
- Four courses (Beechwood or Cascade) + Onyx band
- Contemporary Wall Cap (in Cascade or Onyx)
- Firegear's stainless steel, NG drop-in pan and connections (150,000 max Btu)
- Piloted thermocouple safety valve, manual spark ignitor, lava rock and vent kit

Smokeless and ashless gas fire features are ideal for properties with open burning restrictions.







Limited lifetime warranty on burner systems, burners and components.

## **GAS FIRE TABLE** kit

- 68 W x 20 D x 18.5" H (base)
- Four corner/pillar block courses (Beechwood or Cascade) + Onyx band
- Contemporary Wall Cap (in Cascade or Onyx)
- Firegear's stainless steel, NG drop-in pan and connections (100,000 max Btu)
- Piloted thermocouple safety valve, manual spark ignitor, lava rock and vent kit

#### **Affordable Luxury**

Necessories kits are both beautiful and functional, turning backyards into attractive and enjoyable outdoor living spaces. Also, Necessories come ready-to-assemble with everything needed to build, making them easier to install and more affordable than typical masonry structures.

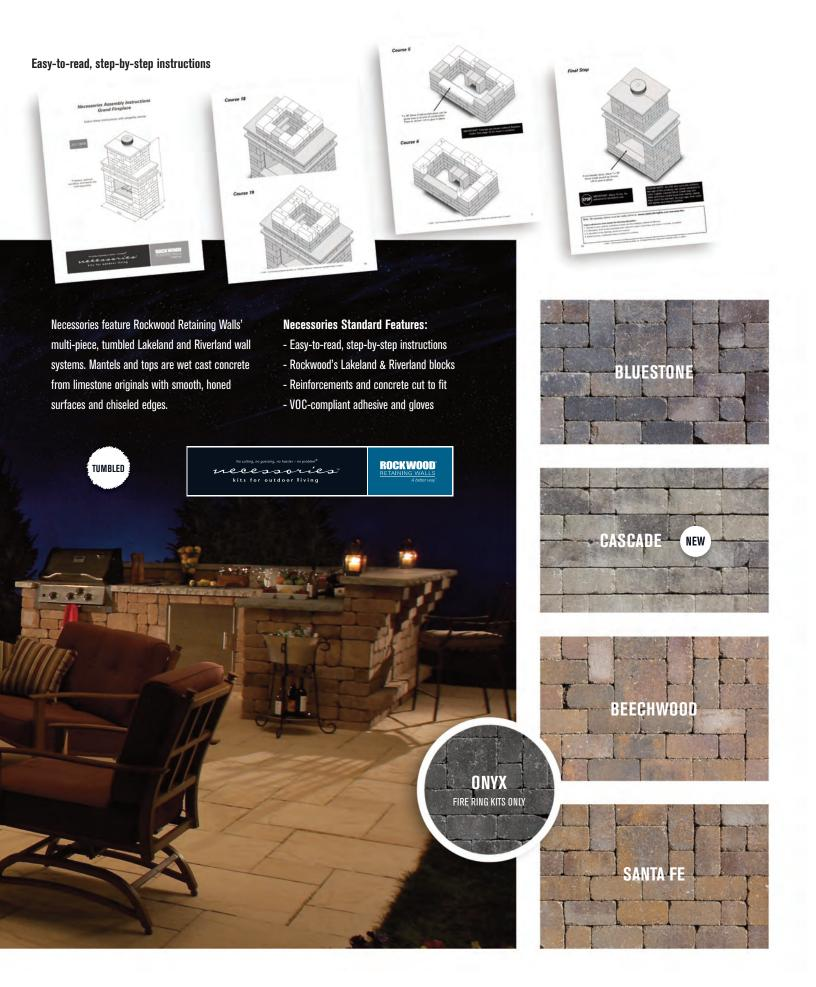
#### Easy to Build

Each Necessories Outdoor Living Kit comes complete with everything you need, including pre-cut block sized to fit, reinforcements, adhesive, and easy-to-read, step-by-step instructions. Most kits can be built by two people during an afternoon, or less.

#### **Expand Anytime**

You can build your project all at once or add new features over time. Because of Necessories' modularity, expanding your outdoor living space is easy to do whenever you are ready. Kits are not suitable for commercial installations or applications.






# GRAND FIREPLACE kits

Fireplaces can
be built with or without
woodbox or hearth kits and
all Necessories kits can
be customized.

The Grand Fireplace Kit is the perfect centerpiece for your outdoor living Necessories mantels, caps and tops are cast from Indiana limestone room. Its appeal comes from its large profile, universal design and aged originals and have smooth, honed surfaces with hand-chiseled edges. appearance. Includes Majestic Products Villawood 36" stainless steel woodburning insert, log rack and spark curtain. Silver Creek - 4' stainless stovepipe chimney - Spark suppressor cap Optional Grand Woodbox Kit, L or R and Grand Hearth Kit







#### **Grand Fire Ring Kit**

- 48" D x 12" H (31" interior dia.)
- One-piece, heavy gauge, solid steel insert protects block

#### Optional:

- Fire Ring Block Layer: add layers to increase height
- Fire Ring Cap: chiseled edge, eight-piece, in three colors, 2.25" H
- Swivel Cooking Grate: removable, heavy steel construction, ADA compliant
- E-Z Access Spark Screen: keep ash and sparks inside and debris out, hinged for easy access
- Cover: heavy galvanized steel with or without cooking grate slot



#### Victorian Fire Pit Kit

- Four-piece, heavy gauge steel insert protects block
- Optional Swivel Cooking Grate

Designed for slab, paver or gravel bases, the **Grand Gas Fire Ring** Kit has both style and convenience. Smokeless and ashless, it's an ideal alternative for properties with open burning restrictions.

#### **Grand Gas Fire Ring Kit**

- Push-button electronic ignition, 65,000 max BTU/hr
- NG or LP fuel type, thermo-couple auto shut-off feature
- #304 stainless steel construction
- 30 lbs. lava rock

#### Optional:

- Fire Ring Cap (chiseled edge, eight-piece, in three colors, 2.25" H)
- Grand Canyon Ceramic Log Set
- Fire Ring Block Layer adds layers to increase height











- 30" double stainless doors

- Heavy-duty motor - 25 lb. capacity



Every outdoor dining and living room should include functional and attractive furniture. These stylish Pub and Bistro Tables are the perfect size for enjoying a cold drink and summertime snacks. The hand-chiseled 36" octagon top adds a distinctive look to any outdoor area.

#### Pub/Bistro Table Kit

- 42" height (Bistro 30" height)

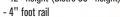


**COMPACT BAR** ki

#### **Compact Bar Kit**

- Builds open or closed front
- 24" D x 48" W work surface
- Decorative backsplash













Waterfall kits are easy to build and essentially maintenance-free. These above-ground designs are ideal when in-ground ponds and waterfalls are not an option. Waterfall kits include all plumbing/connections. 120 volt electrical required. Catch basin stones not included.

#### **Grand Waterfall Kit**

- 1,350 gph mag drive pump
- 48" half-round basin
- 23" stainless steel spillway
- Optional LED light kit

#### **Compact Waterfall Kit**

- 850 gph mag drive pump
- 26" square basin
- 11" stainless steel spillway
- Optional LED light kit









#### a) 20" Pillar Kit

- 2.25" H chiseled cap

#### b) 20" Pillar with Glass Kit

- Pittsburgh Corning Premiere 8" glass block (lights not included or available)
- 2.25" H chiseled cap

#### c) 24" Pillar Kit

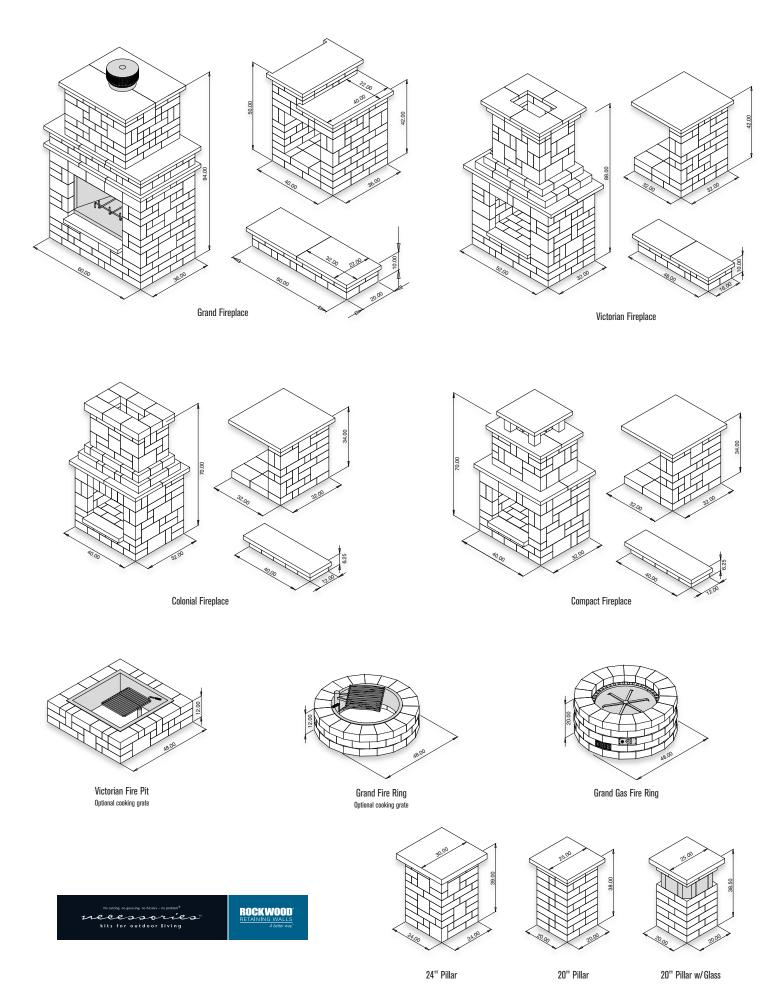
- 2.25" H chiseled cap

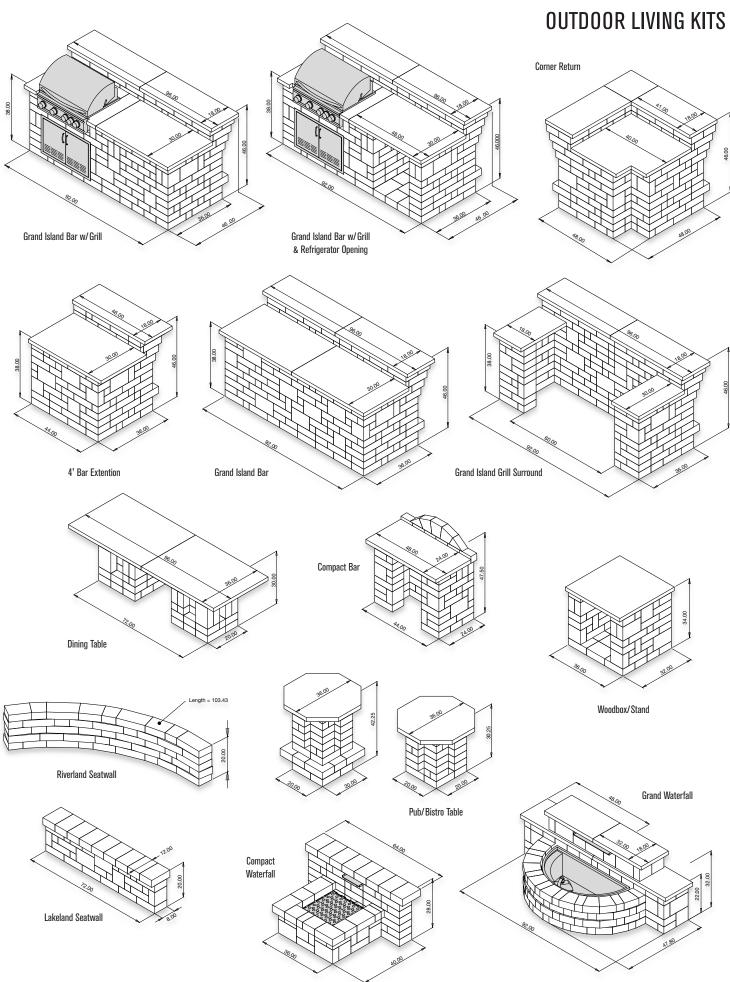
#### d) Lakeland Seatwall Kit

- Creates a 6' straight wall
- Optional chiseled cap

#### e) Riverland Seatwall Kit

- Creates an 8' radius wall
- Optional chiseled cap





# KITCHEN CABINET kits

Kitchen cabinets
are for backyard baking, grilling,
dining and entertaining. Elegant,
functional and affordable, these kits
are ready to assemble in any
configuration you can



#### Kitchen cabinet kits with solid granite tops

Nearly as durable as diamond, granite owes its density and hardness to its origins – solidified under extreme pressure deep within the earth. Granite is as durable as it is beautiful; it's not affected by extremes in temperature and under normal conditions, resists etching by knives, household acids and kitchenware. Choose from two granite top colors. Kitchen Cabinet kits can be ordered with or without tops.

#### Besides its beauty, granite is:

- Sanitary; when sealed, granite does not harbor bacteria
- Highly resistant to burning or charring from hot pans, appliances, utensils etc.
- 100% natural and non-toxic and is easy to clean

#### **Earthy cabinet colors**

Necessories kits feature Rockwood Retaining Walls' multi-piece, tumbled Lakeland wall block. Its linear design and aged appearance fit well in landscapes of any style or decor. Choose from four cabinet colors.









Black Pearl (polished granite)



Viscon White (polished granite)




## SIZZLER PRO

grill cabinets







#### **Woodbox Stand Kit**

- 16 W x 16 D x 32" H opening. (4.75 cu. ft.)
- Choice of granite/cabinet colors
- Oven not available

#### 32" Sizzler Pro Grill Cabinet\*

- 48" W x 28" D x 37" H
- 4 main burners, 56,000 max BTUs
- 795 sq. in. cooking surface

#### 40" Sizzler Pro Grill Cabinet\*

- 56" W x 28" D x 37" H
- 5 main burners, 70,000 max BTUs
- 985 sq. in. cooking surface

#### **Summerset Sizzler Pro Grills**

- #443 stainless steel construction
- Push-to-turn knob ignition
- 3" temp guage
- 14,000 BTU #304 stainless steel burners
- 15,000 BTU infrared back burner
- Natural gas or propane fuel
- Double-lined hood for optimal heating
- 8mm cooking grates won't warp or rust
- Easy-clean briquette system for even heat
- Exterior LED lights
- Heat zone separators
- Interior cooking lights
- \* 120 volt electrical required. Includes 30" double stainless doors, choice of granite/cabinet colors.

#### **Deluxe Rotisserie** (optional)

- #304 stainless steel
- Heavy-duty motor, 25 lb. capacity

The **Island Cabinet Kit** is the centerpiece of your outdoor kitchen. Large enough to seat six adults, with over 28 sq. ft. of surface for prep, dining and entertaining.

- Two easy-glide stainless steel drawers and magnetic close door
- Choice of granite and cabinet color

#### Drop in Sink (optional)

- 15" L x 15" W x 6" D basin stainless sink
- Double handle valve stainless faucet
- Stopper/strainer

#### **Prep Center Cabinet Kit**

With over 9 sq. ft. of surface, the Prep Center Cabinet will be appreciated for its generous workspace. Build it with the optional sink, and it will make your outdoor kitchen truly complete.

- Two easy-glide stainless steel drawers and magnetic close door

FRIGERATOR

**CABINET** kit

- Choice of granite/cabinet colors
- Optional drop-in sink

#### **Refrigerator Cabinet Kit**

- 24" W x 24" D x 36" H opening
- Choice of granite and cabinet color
- Refrigerator not available



#### **Smoker Cabinet Kit**

- 24" W x 24" D opening for your smoker (smoker not available)

#### **Built-in Double Side-burner Cabinet Kit**

Combine the comfort of an indoor kitchen range with all the benefits of being outside. Specially designed for performance and function, Summerset's double side-burner is the perfect addition to your outdoor kitchen.

- #304 stainless steel construction
- Push-to-turn knob ignition
- Two easy-glide stainless steel drawers
- 30,000 Btu/hr solid brass burners
- 19.5" x 10.5" cooking surface

#### **Trash Drawer Cabinet Kit**

- #304 stainless steel construction
- Easy-glide pullout drawer, accommodates a 12-gallon trash can

#### Storage Cabinet Kit


- Easy-glide stainless steel drawers
- Fully enclosed stainless steel outside

#### Corner Cabinet Kit (not shown)

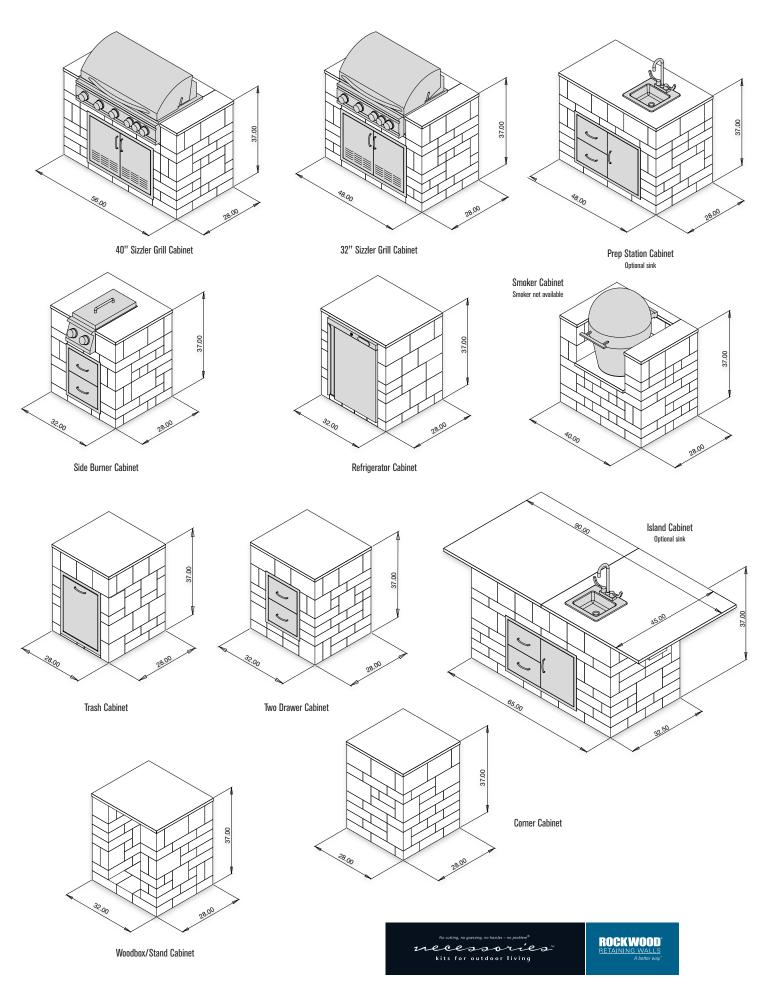
- For L-shaped designs or additional length



- Easy-to-read, step-by-step instructions
- Rockwood's multi-piece Lakeland block in three color choices
- Solid granite tops in two color choices
- Reinforcements and concrete pre-cut and sized to fit
- VOC-compliant adhesive and gloves







OUR PRODUCTS are DESIGNED to WITHSTAND the EVERYDAY USE and ABUSE that YOU, TIME and MOTHER NATURE CAN THROW at THEM. OUR LIMITED LIFETIME WARRANTY ASSURES HOMEOWNERS that WHAT'S MEANT to LAST, WILL LAST. and if it DOESN'T, WE'LL STAND BEHIND IT.

#### LIMITED LIFETIME WARRANTY

IMPORTANT NOTICE: Read this entire RCP Limited Lifetime Warranty and Limitation of Liability ("Limited Warranty"). It is important that the warranted products be properly installed and maintained in order for them to function successfully throughout the duration of this Limited Warranty. Depending on the product's application, installation guides can be found at www.rochestercp.com. It is also important for your installer to carefully review the technical information, including specifications, for the chosen use of your RCP products as it may be the responsibility of the installer or design engineer to provide independent soil testing, quality assurance inspection, testing, and design services necessary to ensure a safe and functional application.

This Limited Warranty applies only to RCP products that are purchased and used as part of Rockwood Retaining Wall Systems installed in owner-occupied single-family homes within the United States, subject to the stated conditions and limitations. This Limited Warranty does not extend to any current or future products distributed, but not manufactured, by RCP. This Limited Warranty applies only to RCP's products and not to the system into which they may be placed. Nor does this Limited Warranty cover RCP products used in governmental, commercial, or multi-residential applications.

# LIMITED LIFETIME WARRANTY FOR RCP PRODUCTS INSTALLED IN OWNER-OCCUPIED SINGLE-FAMILY HOMES AS A PART OF A ROCKWOOD WALL OR HARDSCAPE SYSTEM.

RCP warrants that its products will be free from defects for as long as you own your home. If RCP is given prompt notice of a defect, it shall, at its sole option: (1) repair or replace the defective product(s), or (2) refund the original purchase price of the defective product(s). This Limited Lifetime Warranty is provided only to the owner(s) of the home at the time of purchase and may not be assigned or transferred. In the event the owner(s) sells the home, this warranty automatically converts to a two-year limited warranty affording the same scope of protection and governed by the same conditions, disclaimers and limitations of this Limited Lifetime Warranty. If RCP elects to repair the defect, it shall be responsible for the labor to accomplish the repair. If RCP elects to replace the defective product(s), its obligation is to deliver suitable replacement product to owner's property.

#### LIMITATION OF LIABILITY

This Limited Warranty sets forth the maximum liability for our products. IN NO EVENT (INCLUDING WHERE THIS LIMITED WARRANTY IS DEEMED NOT TO APPLY TO THE SALE OR PRODUCT IN QUESTION) SHALL RCP, GLS INDUSTRIES, INC., OR ROCKWOOD RETAINING WALLS, INC. BE LIABLE FOR ANY INCIDENTAL, CONSEQUENTIAL OR SPECIAL DAMAGES RESULTING FROM THE SALE, INSTALLATION OR USE OF ANY RCP PRODUCTS. Some states do not allow the exclusion or limitation of incidental or consequential damages for consumers, so the above limitation or exclusion may not apply to you.

#### LIMITATION OF WARRANTY

RCP MAKES NO OTHER WARRANTIES, EXPRESS OR IMPLIED, INCLUDING ANY IMPLIED WARRANTIES FOR MERCHANTABILITY, FITNESS FOR A PARTICULAR PURPOSE OR OTHERWISE.

#### DISCLAIMER - WHAT THIS LIMITED WARRANTY DOES NOT COVER

 $\ensuremath{\mathsf{RCP}}$  is not responsible for or makes no warranty as to:

- 1. Product failure, loss or damage due to:
  - Normal wear and tear;
  - Damage due to improper handling and repeated or extended contact with chemicals, such as de-icers;
  - Products improperly installed or maintained;
  - Acts of God;
  - Structural settlement, movement or vibration;
  - Products that have not been paid for in full.
- 2. Minor imperfections
  - Minor imperfections that do not affect the product's structural integrity;
  - Variations in product texture or color;
  - Efflorescence;
  - Minor imperfections in shape, appearance, or dimensions covered by ASTM C1372.

## CONDITIONS OF WARRANTY - WHAT YOU MUST DO TO RECOVER UNDER THIS LIMITED WARRANTY

#### PROMPT NOTICE OF DEFECT:

Within the warranty period, you must promptly, and in no case more than one (1) year after any defect or other basis of a claim covered by this Limited Warranty is discovered or should have been discovered, notify RCP of the defect. Any claims otherwise covered by this Limited Warranty, but for which RCP did not receive notice of the defect within one (1) year from the time the problem first became known, shall be barred.



#### LIMITED WARRANTY CLAIM PROCEDURE

Claims under this Limited Warranty may be made in writing to RCP at 7200 Broadway Ave. N, Rochester, MN 55906.

Claims should include the following information:

- Claimant's name, address and phone number, and the installation address (if different);
- A description of the product, purchase price, date and location of purchase, and copies of invoices, if available;
- 3. A description of the defect(s) (photos are required); and
- A brief summary of attempts made to address the concerns.

#### NO STATEMENT OF USEFUL LIFE

This Limited Warranty is not a statement of the useful life of any RCP products.

dms.us.51883281.01



Rochester Concrete Products is third generation family owned business with mortarless concrete manufacturing experience dating back to 1914.

© 2023 Rochester Concrete Products. All Rights Reserved. All trademarks and registered trademarks are the property of their respective owners. Rockwood Retaining Walls products are made worldwide under license from Rockwood Retaining Walls, Inc. US and international patents issued and pending.

Printed in the USA.

www.rochestercp.com





A third-generation, family-owned business with mortarless concrete manufacturing experience dating back to 1914.

Corporate Office: 7200 Broadway Ave. N., Rochester, MN 55906 • Phone (507) 288-8850 • rochestercp.com







